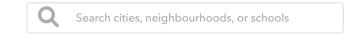
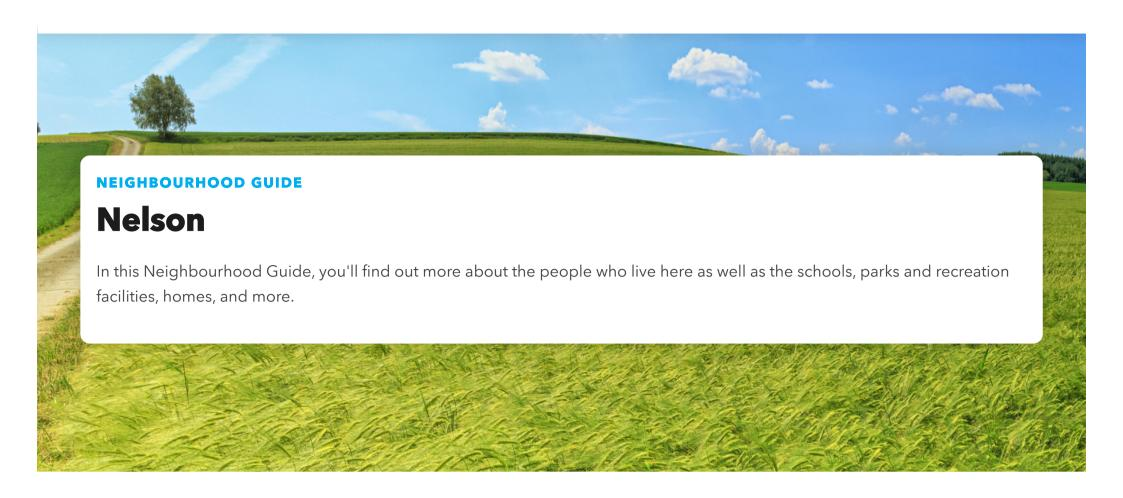
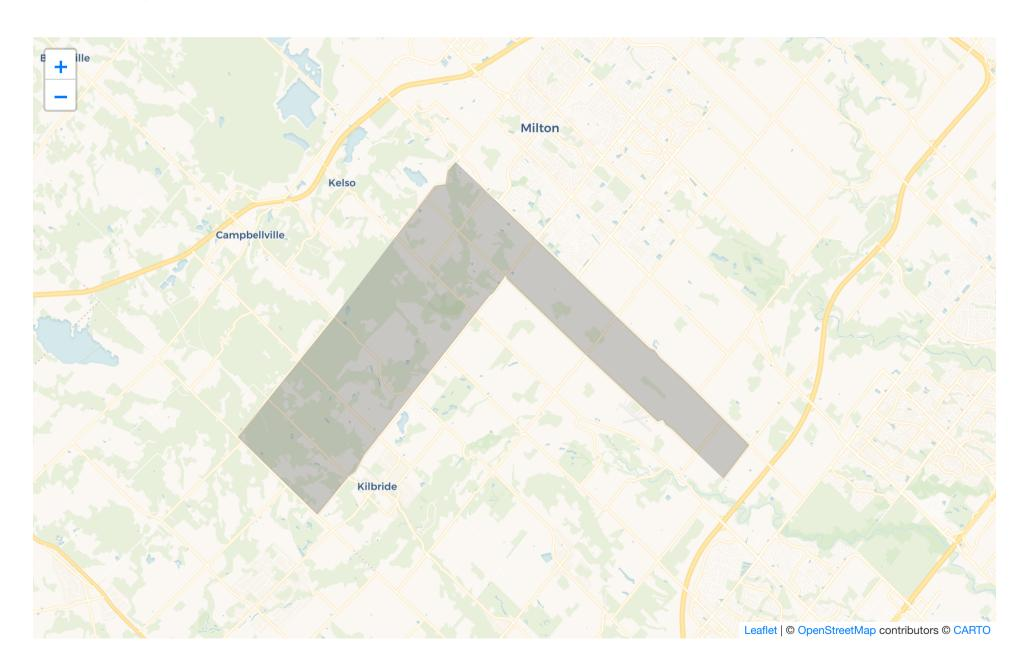
2/26/23, 10:34 AM Nelson Neighbourhood Guide





Nelson has a consistent population, and is popular with people in their 20s, people in their 40s, people in their 50s, and people in their 60s. Nelson is a rural area on the west side of Milton, named for a former township.



households and 16% of households are one person living alone. People in this neighbourhood come from 39 different ethnic origins, and 26% are first-generation immigrants, while 31% are second-generation immigrants.

## **Neighbourhood Households**

# 370

## **Neighbourhood Population**

# 1,047

### **Household Size**

1 person - 16%

2 persons - 41%

3 persons - 15%

4 persons - 13%

5 or more persons - 12%

### **Household Types**

One-person households - 16%

Non-family households - 2%

Families with children - 40%

Couples without children - 35%

Multiple families in household - 4%

### **Children Per Family**

1 child - 25%

2 children - 16%

3 or more children - 12%

### **Broad Age Ranges**

0 to 14 years - 13%

15 to 64 years - 63%

65 years and over - 22%

Italian - 20%

Canadian - 16%

Scottish - 16%

Irish - 15%

### **Age of Primary Household Maintainer**

15 to 24 years - 0%

25 to 34 years - 5%

35 to 44 years - 7%

45 to 54 years - 18%

55 to 64 years - 31%

65 to 74 years - 20%

75 to 84 years - 7%

85 years and over - 6%

### **Specific Age Groups**

0 to 4 years - 3%

5 to 9 years - 4%

10 to 14 years - 5%

15 to 19 years - 4%

20 to 29 years - 10%

30 to 39 years - 8%

40 to 49 years - 10%

50 to 59 years - 18%

60 to 69 years - 16%

over 70 years - 11%

# **Nelson Schools**

This neighbourhood has great elementary schools, great secondary schools, elementary special programs, and secondary special programs. There are 12 public schools and 8 Catholic schools serving this neighbourhood. The special programs offered at local schools include French Immersion, Advanced Placement, International Baccalaureate, and Gifted/Talented Program.

#### **Public Schools**

12

### 8

#### **Public**

P. L. Robertson Public School

Martin Street PS

ÉS Gaétan Gervais

Anne J. MacArthur PS

**Escarpment View PS** 

Kilbride PS

Rattlesnake Point PS

<u>ÉÉ Dyane-Adam</u>

Milton DHS

<u>Dr. Frank J. Hayden SS</u>

Elsie MacGill SS

É Élém Renaissance

#### **Catholic**

Queen of Heaven Catholic ES

**Holy Rosary School** 

ÉÉC Saint-Nicolas

ÉÉC Sainte-Anne

Bishop Paul Francis Reding SS

St Francis Xavier CSS

ÉSC Sainte-Trinité

St Benedict Elementary CS

# **Having Fun in Nelson**

Fun is easy to find at the parks here. There are 2 parks in this neighbourhood, with 8 recreational facilities in total. The average number of facilities per park is 4.

### **Number of Parks**

2

### **Number of Recreation Facilities**



### **Recreation Facilities in Neighbourhood Parks**

Track - 1

Community Centre - 1

Climbing Wall - 1

Campground - 1

Trails - 3

Fitness/Weight Room - 1



As part of our mission to help you with home affordability, we are actively searching for special offers from Canada's best mortgage providers. Watch this space!

# **Getting Around in Nelson**

There are 76 transit stops in this neighbourhood. In Nelson, there are mostly vehicle commuters and most commute to another city.

### **Commute Destination for Residents**

Commute within the city - 38%

Commute to another city - 63%

#### Commute Types

Vehicle - 90%

Transit - 3%

Walk/bike - 4%

### **Commute Times of Residents**

15 to 29 minutes - 27%

30 to 44 minutes - 17%

45 to 59 minutes - 13%

## **Work and Education in Nelson**

In this neighbourhood, 39% of adult residents hold a bachelor's degree or higher and 70% have any postsecondary education. The professional, scientific and technical services industry is the most common for residents.

#### **Household Income**

Under \$30,000 - 4%

\$30,000 to \$39,999 - 2%

\$40,000 to \$49,999 - 4%

\$50,000 to \$59,999 - 5%

\$60,000 to \$69,999 - 5%

\$70,000 to \$79,999 - 5%

\$80,000 to \$89,999 - 5%

\$90,000 to \$99,999 - 4%

\$100,000 to \$124,999 - 10%

\$125,000 to \$149,999 - 9%

\$150,000 to \$199,999 - 15%

\$200,000 and over - 24%

## **Most Common Occupations (Top 3)**

Management occupations - 21%

Business, finance and administration occupations - 15%

Sales and service occupations - 14%

### **Most Common Industries (Top 3)**

Professional, scientific and technical services - 15%

Health care and social assistance - 9%

Educational services - 7%

### **Employment**

Employed - 58% of people over age 15 are employed

Unemployed - 2% are unemployed

Not in the labour force - 39% are retired, students, homemakers, etc.

having moved within the past 5 years and 8% having moved within the past year. It has mostly older homes and is mostly owner-occupied.

## **Home Types**

Single-detached house - 98%

Semi-detached house - 0%

Duplex - 0%

Row house - 1%

Low-rise apartment/condo - 0%

High-rise apartment/condo - 0%

### **Condominium Status**

Condominium - 0%

Not condominium - 98%

#### **Number of Bedrooms in Homes**

1 bedroom - 0%

2 bedrooms - 9%

3 bedrooms - 44%

No bedrooms - 0%

4 or more bedrooms - 46%

#### **Period of Home Construction**

1961 to 1980 - 56%

1981 to 1990 - 12%

1991 to 2000 - 4%

2001 to 2005 - 0%

2006 to 2010 - 4%

2011 to 2016 - 0%

1960 or before - 25%

### **Renters & Owners**

Owner - 87%

Renter - 10%

2/26/23, 10:34 AM

Q

## Jee Meisen namiga

REALM users log in here to view listings

or

View listings publicly on TRREB.ca

No REALM account? Ask your agent