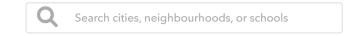
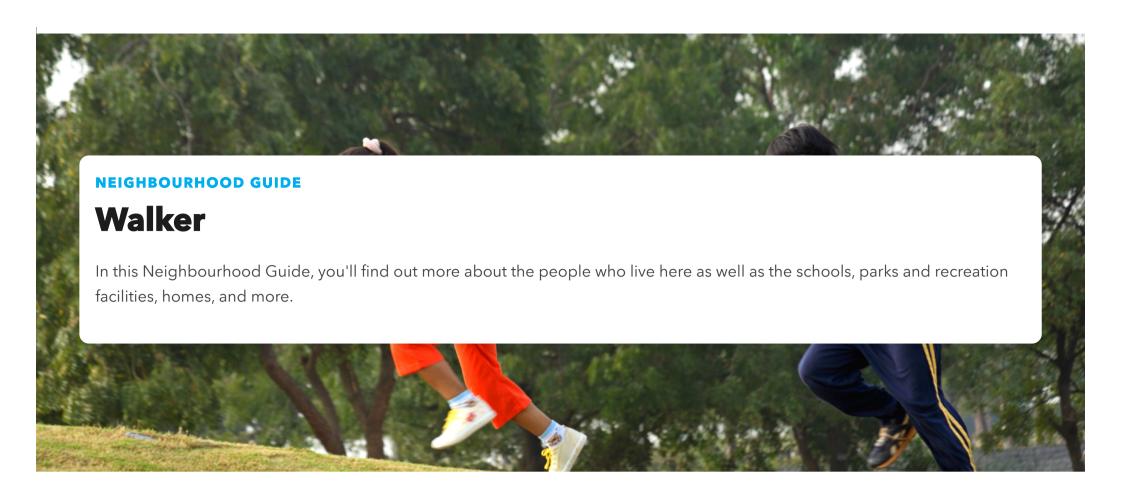
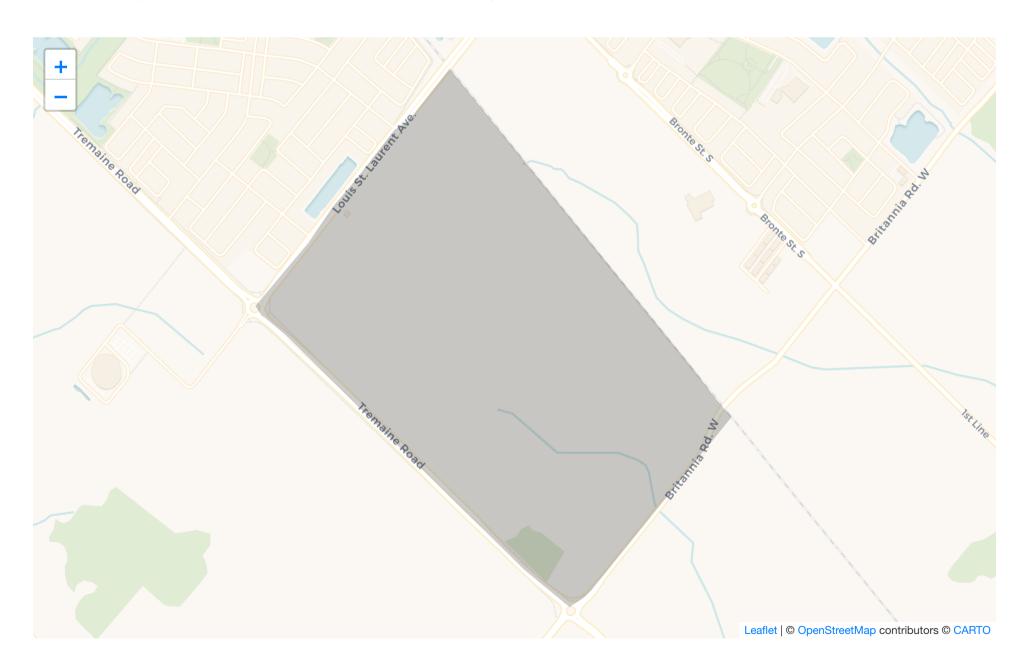
2/26/23, 10:34 AM Walker Neighbourhood Guide





Walker has a dynamic population, and is popular with families with kids under 5, families with kids aged 5 to 9, families with teens, people in their 30s, and people in their 40s. The Walker area is a new residential development in southwest Milton. Construction began in 2015.



households and 9% of households are one person living alone. People in Walker come from 72 different ethnic origins, and 47% are first-generation immigrants, while 34% are second-generation immigrants.

Neighbourhood Households

1,060

Neighbourhood Population

3,664

Household Size

1 person - 9%

2 persons - 24%

3 persons - 22%

4 persons - 25%

5 or more persons - 18%

Household Types

One-person households - 9%

Non-family households - 1%

Families with children - 65%

Couples without children - 19%

Multiple families in household - 4%

Children Per Family

1 child - 28%

2 children - 31%

3 or more children - 16%

Broad Age Ranges

0 to 14 years - 27%

15 to 64 years - 65%

65 years and over - 7%

Canadian - 13%

English - 11%

Pakistani - 10%

Scottish - 8%

Age of Primary Household Maintainer

15 to 24 years - 0%

25 to 34 years - 30%

35 to 44 years - 35%

45 to 54 years - 21%

55 to 64 years - 7%

65 to 74 years - 3%

75 to 84 years - 0%

85 years and over - 0%

Specific Age Groups

0 to 4 years - 11%

5 to 9 years - 9%

10 to 14 years - 6%

15 to 19 years - 5%

20 to 29 years - 11%

30 to 39 years - 23%

40 to 49 years - 14%

50 to 59 years - 5%

60 to 69 years - 3%

over 70 years - 3%

Walker Schools

Walker has great elementary schools, great secondary schools, elementary special programs, and secondary special programs. There are 7 public schools and 5 Catholic schools serving Walker. The special programs offered at local schools include French Immersion, Advanced Placement, International Baccalaureate, and Gifted/Talented Program.

Public Schools

7



Public

Viola Desmond PS

ÉS Gaétan Gervais

Anne J. MacArthur PS

Rattlesnake Point PS

ÉÉ Dyane-Adam

Milton DHS

Elsie MacGill SS

Catholic

St Scholastica Catholic ES

ÉÉC Sainte-Anne

St Francis Xavier CSS

ÉSC Sainte-Trinité

St Benedict Elementary CS

Getting Around in Walker

There are 0 transit stops in this neighbourhood. In Walker, there are mostly vehicle commuters and most commute to another city.

Commute Destination for Residents

Commute within the city - 22%

Commute to another city - 77%

Commute Types

Vehicle - 92%

Transit - 6%

Walk/bike - 1%

Commute Times of Residents

15 to 29 minutes - 19%

30 to 44 minutes - 27%

LESS MAIL IS MINIMES - 14/0

Work and Education in Walker

In this neighbourhood, 45% of adult residents hold a bachelor's degree or higher and 77% have any postsecondary education. The professional, scientific and technical services industry is the most common for residents.

Household Income

Under \$30,000 - 2%

\$30,000 to \$39,999 - 3%

\$40,000 to \$49,999 - 4%

\$50,000 to \$59,999 - 5%

\$60,000 to \$69,999 - 7%

\$70,000 to \$79,999 - 6%

\$80,000 to \$89,999 - 7%

\$90,000 to \$99,999 - 8%

\$100,000 to \$124,999 - 19%

\$125,000 to \$149,999 - 15%

\$150,000 to \$199,999 - 10%

\$200,000 and over - 4%

Most Common Occupations (Top 3)

Sales and service occupations - 19%

Business, finance and administration occupations - 17%

Trades, transport and equipment operators and related occupations - 15%

Most Common Industries (Top 3)

Professional, scientific and technical services - 10%

Manufacturing - 10%

Retail trade - 9%

Employment

Employed - 76% of people over age 15 are employed

Unemployed - 3% are unemployed

Not in the labour force - 19% are retired, students, homemakers, etc.

households having moved within the past 5 years and 23% having moved within the past year. It has mostly newer homes and is mostly owner-occupied.

Home Types

Single-detached house - 34%

Semi-detached house - 9%

Duplex - 0%

Row house - 55%

Low-rise apartment/condo - 0%

High-rise apartment/condo - 0%

Condominium Status

Condominium - 1%

Not condominium - 98%

Number of Bedrooms in Homes

1 bedroom - 0%

2 bedrooms - 4%

3 bedrooms - 60%

No bedrooms - 0%

4 or more bedrooms - 34%

Period of Home Construction

1961 to 1980 - 0%

1981 to 1990 - 0%

1991 to 2000 - 0%

2001 to 2005 - 0%

2006 to 2010 - 21%

2011 to 2016 - 78%

1960 or before - 0%

Renters & Owners

Owner - 79%

Renter - 20%

Jee vance namys

REALM users log in here to view listings

or

View listings publicly on TRREB.ca

No REALM account? Ask your agent